Welcome!

How to Comply Workshop LEPC District 8

February 15-16, 2012







How to Comply Workshop

An overview of your facility's legal requirements under the Emergency Planning Community Right-to-Know Act (EPCRA)

Purpose and History

- Reaction to Bhopal disaster in India
 - December 3, 1984
 - Methyl isocyanate

 Superfund Amendments and Reauthorization Act of 1986 (SARA Title III)

&

Florida EPCRA, 1988 – FL Statute: Chapter 252,
 Pt II

Overview

- Legislation in reaction to chemical release.
- Purpose of laws is to prevent loss of life, protection of citizens' property, worker safety, and increase public awareness.
- Depending on the chemicals at your Facility, you may be subject to reporting requirements under EPCRA Sections 302, 304, 311, 312, and 313.

Acronyms

- CAS #: Chemical Abstract Service Number
- CERCLA: Comprehensive Environmental Response,
 Compensation and Liability Act
- DEM: Division of Emergency Management
- EHS: Extremely Hazardous Substance
- LEPC: Local Emergency Planning Committee
- MSDS: Material Safety Data Sheet
- RQ: Reportable Quantity
- TPQ: Threshold Planning Quantity
- TQ: Threshold Quantity

Regulated quantities

- **TPQ**: Threshold Planning Quantity amount in lbs for an extremely hazardous substance (EHS) having a unique CAS # and for which planning with SERC, LEPC and local fire departments is required. For some EHSs, there may be two TPQ values based upon particle size if a solid (100 microns) **EPCRA 302, 303**
- **TQ**: Threshold Quantity amount in lbs triggering notification of an EHS or an OSHA regulated hazardous chemical (**EPCRA 311**) and inventory reporting (EPCRA 312)

Regulated quantities

EXAMPLES

Section 302 Planning Sections 311/312

- Diesel fuel –
- TPQ = N/A;
- TQ = 10,000 lbs

- Sulfuric acid -
- TPQ = 1,000 lbs; TQ = 500 lbs

Chlorine -

- TPQ = 100 lbs;
 - TQ = 100 lbs

Regulated quantities

- RQ: Reportable Quantity amount in lbs of a hazardous substance, material or waste released to the environment within a 24 hr period EPA CERCLA Must "immediately" call NRC and State Watch Office
- RQ: Reportable Quantity amount in lbs offered for transportation over public highway, air, rail, or water inside a container or tanker in an amount equal to or in excess of the RQ amount for that chemical –DOT HMTA Must document on container and shipping papers with symbol "RQ"

Section 301 – State and Local Organizations

- Emergency Planning Functions
 - Establishes the State Emergency Response Commission
 - Establishes the Local Emergency Planning Committees



Hamilton

Atachus

Citrus

Herriando

Hillsborough

Manatee

Sarasot

Volusia

Seminold

Osceola

Oteechol

Indian

St. Lucie

Martin

Pain Beach

Broward

Miami-Dade

10

Crange

Highlands

Glades

Coller

D. 25 3000

Hambry

Lake

Hardes

Desoto

Charlotte

Laboratie

Disie

LEPC Districts

D					
v	1	3	ı	п	

WEST FLORIDA REGIONAL PLANNING COUNCIL LEPC Chairperson: Richard Delp / Staff Contact: Kathy Ahlen 4081 East Olive Road, Suite A • Pensacola 32514 (850) 332-7976 ext. 210 (800) 226-8914 FAX: (850) 637-1923

e-mail address: kathy.ahlen@wfrpc.org

APALACHEE REGIONAL PLANNING COUNCIL

LEPC Chairperson: Richard Smith / Staff Contact: Chris Rietow 20776 Central Avenue East, Suite 1 • Blountstown 32424 (850) 674-4571 FAX: (850) 674-4574

Tallahassee Office (850) 488-6211 ext. 102 FAX: (850) 488-1616 e-mail address: chris.rietow@thearpc.com

3 NORTH CENTRAL FLORIDA REGIONAL PLANNING COUNCIL

LEPC Chairperson: Ron Mills / Staff Contact: Dwayne Mundy 2009 N.W. 67 Place, Suite A • Gainesville 32653-1603 (352) 955-2200 ext. 108 FAX: (352) 955-2209

e-mail address: mundy@ncfrpc.org

4 NORTHEAST FLORIDA REGIONAL COUNCIL

LEPC Chairperson: Richard Knoff / Staff Contact: Beth Payne 6850 Belfort Oaks Place • Jacksonville 32216 (904) 279-0885 ext. 133 FAX: (904) 279-0881

e-mail address: epayne@nefrc.org

5 WITHLACOOCHEE REGIONAL PLANNING COUNCIL

LEPC Chairperson: Deputy Chief David Cooper / Staff Contact: Michael Amold 1241 S.W. 10th Street • Ocala 34471-0323

(352) 732-1315 ext. 228 FAX: (352) 732-1319

e-mail address: mamold@wrpc.cc

6 EAST CENTRAL FLORIDA REGIONAL PLANNING COUNCIL

LEPC Chairperson: Jennifer Hobbs / Staff Contact: April Raulerson 309 Cranes Roost Boulevard, Suite 2000 · Altamonte Springs 32701

(407) 262-7772 FAX: (407) 262-7788 e-mail address: araulerson@ecfrpc.org

CENTRAL FLORIDA REGIONAL PLANNING COUNCIL

LEPC Chairperson: Gary Weiss / Staff Contact: Chuck Carter 555 East Church Street • Bartow 33830 (863) 534-7130 ext. 107 FAX: (863) 534-7138

e-mail address: ccarter@cfrpc.org

TAMPA BAY REGIONAL PLANNING COUNCIL

LEPC Chairperson: Chief Scott Ehlers / Staff Contact: John Meyer 4000 Gateway Centre Blvd., Suite 100 • Pinellas Park 33782-3616 (727) 570-5151 ext. 29 FAX: (727) 570-5118

e-mail address: johnm@tbrpc.org

9 SOUTHWEST FLORIDA REGIONAL PLANNING COUNCIL

LEPC Chairperson: Bruce Porter / Staff Contact: John Gibbons 1926 Victoria Avenue • Ft. Myers 33901

(239) 338-2550 ext. 229 FAX: (239) 338-2560

e-mail address: jgibbons@swfrpc.org

10 TREASURE COAST REGIONAL PLANNING COUNCIL

LEPC Chairperson: Chris Bushman / Staff Contact: Kate Boer 421 SW Camden Avenue • Stuart 34994 (772) 221-4060 ext. 24 FAX: (772) 221-4067

e-mail address: kboer@tcrpc.org

11 SOUTH FLORIDA REGIONAL PLANNING COUNCIL

LEPC Chairperson: George Danz / Staff Contact: Manny Cela 3440 Hollywood Blvd., Suite 140 • Hollywood 33021

3440 Hollywood Blvd., Suite 140 • Hollywood 33021 (954) 985-4416 FAX: (954) 985-4417

e-mail address: celam@sfrpc.com

Section 302 – Substances and Notification & Section 303 – Emergency Response Plans

- Chemical Notification and Planning for EHS that either meets or exceeds TPQ (in pounds)
- Designation of a Facility Representative for 302 facilities
- Some common EHS (see "List of Lists")

- Ammonia
- Chlorine
- Many Restricted Pesticides

- Hydrogen chloride (gas)
- Sulfuric Acid
- Sulfur Dioxide

Determination of EHS TPQ present at facility

- If an EHS is present in a mixture in a particular container, determine the quantity (in pounds) of the EHS in that container by multiplying the concentration of the EHS (in weight percent) by the weight (in pounds) of the mixture in the container.
- If the concentration of an EHS is less than or equal to <u>one percent</u> in the mixture, you do not have to count that EHS.
- You must aggregate (*i.e.*, add together) the amounts of each EHS at your facility to determine if a TPQ is present.

Summary of Section 302

Chemical List: Extremely Hazardous Substances

Trigger Level: Excess of Threshold Planning Quantity (TPQ)

Notification to: SERC, LEPC & Local Fire Department

When: Within 60 days of acquiring and/or EHS over TPQ

NOTES:

- (1) Once you have informed the SERC that you are covered by the law and paid initial \$50 registration fee (per facility), you do not need to notify them again even if you obtain another covered substance in excess of its TPQ at that particular facility. You are already registered as a Section 302 facility.
- (2) Under Section 303, you must notify the SERC, LEPC & Fire Dept. When you change the name of your emergency point of contact
- (3) When opening/closing facility or eliminating Section 302 chemicals, you must submit a "Statement of Determination Form."

Section 304 – Emergency Release Notification

- Releases a Reportable Quantity (RQ) from the Two types of chemical lists
 - EHS as listed under Section 302 escapes or threatens to escape a facility
 - CERCLA hazardous substances
- Report made by facility owner or operator, or representative within <u>15</u> minutes
- Reported to the State Warning Point/State Watch Office
 - SERC/LEPC
- If CERCLA release, must call NRC

Section 304 (Continued)

- Notification from any other source (i.e., first responder, emergency management, etc.) will not satisfy the reporting requirement
- Calling 911 will not satisfy reporting requirement
 - Unless transportation incident
- Failure to report could result in substantial penalty
 - When in doubt... call anyway
- If it is a Section 304 release, a follow up report must be provided within 7 days

Summary of Section 304

- Chemical List: Extremely Hazardous Substances CERCLA Section 103(a) List
- **Trigger Level:** Spills or release of covered substance in excess of its reportable quantity (RQ) and likely to mitigate beyond facility boundaries.
- Notification to: State Watch Office (800/320-0519) & National Response Center (800/424-8802)

NOTES:

- (1) Both immediate and follow-up reports are required. Notification should include information to the "extent known at the time of the notice and so long as no delay in notice or emergency response occurs."
- (2) Follow-up report goes to SERC & LEPC.

Section 311

- Chemicals at the facility under this section include:
 - Any EHS that meets/exceeds TPQ, or 500 lbs. at any one time, whichever is less
 - Any hazardous chemicals that meets/exceeds 10,000 lbs at any one time for which OSHA requires an MSDS to be maintained on site
- There are over 500,000 chemicals that OSHA requires an MSDS (e.g. diesel fuel, paint thinner, polymers...)
- Facilities are encouraged to submit summary documentation or list instead of MSDS (see Section 311 – Reporting Form)

Section 311 (Continued)

- If facility gets a new hazardous chemical for which an MSDS is required throughout the year, use Section 311 form to notify the SERC & LEPC within 90 days
- If facility gets a new **EHS** chemical throughout the year in an amount >TPQ, use Section 311 form to notify the SERC & LEPC within <u>60</u> days
- Update notification list whenever a chemical no longer reaches TQ levels or no longer exists on premises.
- Remember to note exact days-on-site when filing Section 312 reports.

Section 312 – Hazardous Chemical Inventory Form

- Same chemicals as listed on Section 311 notice
- Tier Two form for inventory of Hazardous Chemicals, their quantities, and site locations – Tier I not accepted in Florida
- Reporting document for previous calendar year (similar to taxes) and is due <u>March 1</u>, annually
- Regardless of submittal type, hard copies MUST be additionally provided to:
 - LEPC
 - Local Fire Department
- There are exemptions to reporting under Section 311 and 312

Exemptions

- Any hazardous waste as defined by the Solid Waste Disposal Act (42 U.S.C. 6901 et seq.);
- Tobacco or tobacco products;
- Wood or wood products;
- "Articles" defined as a manufactured item under Section 1910.1200(b):
- Food, drugs, cosmetics, or alcoholic beverages in a retail establishment which are packaged for sale to consumers;
- Food, drugs, or cosmetics intended for personal consumption by employees while in the work place;
- Any consumer product or hazardous substance, as those terms are defined in the Consumer Product Safety Act (15 U.S.C. 1251 et seq.) and utilized in the workplace in the same manner as normal consumer use, and which use results in a duration and frequency of exposure which is not greater than exposures experienced by consumers;

Exemptions (Continued)

- Any drug, as that term is defined in the Federal Food, Drug and Cosmetic Act (21 U.S.C. 301 et seq.), when it is in solid, final form for direct administration to the patient (i.e., tablets or pills).
- Any food, food additive, color additive, drug, or cosmetic regulated by the Food and Drug Administration;
- Any substance present as a solid in any manufactured item to the extent exposure to the substance does not occur under normal conditions of use;
- Any substance to the extent it is used for personal, family, or household purposes, or is present in the same form and concentration as a product packaged for distribution and use by the general public;
- Any substance to the extent it is used in a research laboratory, a hospital or other medical facility under the direct supervision of a technically qualified individual;
- Any substance to the extent it is used in routine agricultural operations or is a fertilizer held for sale by a retailer to the ultimate customer.

TIER TWO	F	REPORTING Y	EAR JAN. 1 TO DE	C. 31,	Florida	S•E•R•	C Page	_ of	pages
	Facility Identif	cility Identification			Owner/Operator Name				
EMERGENCY AND	Name				Name		Phone	()	
HAZARDOUS	Street				Mail Addres	Mail Address			
CHEMICAL INVENTORY Specific Information by Chemical	City County State Zip				Emergency	Emergency Contact			
	SIC Code	Dun & E F.E.I. #	Brad Number -	-	Name Phone (Name Phone ()	Title 24 Hr. Phone Title 24 Hr. Phone	. ,	
Che	mical Descriptio	on	Physical and Health Hazards (check all that apply)	Inventor in Pounds	•	Cortainer Type Pressure Temperature	Storage Code: (Non-Co Storage Locations - D	nfidentia	ıl)
CAS		Trade Secret	Fire						
Chem. Name			Sudden Release	Maximum Daily	Amount				
			of Pressure	,,					
Check all that apply:			Reactivity	Average Daily	Amount				
EHS Name	ure Mix Solid Li	quid Gas EHS	Immediate (acute)						
Ens Name			Delayed (chronic)	Days on S	Site				
CAS		Trade Secret	Fire						
Chem. Name			Sudden Release	Maximum Daily	Amount				
			of Pressure	_					
Check all that apply:			Reactivity	Average Daily	Amount				
EHS Name	ure Mix Solid Li	quid Gas EHS	Immediate (acute)						
			Delayed (chronic)	Days on S	Site				
CAS		Trade Secret	Fire						
Chem. Name			Sudden Release	Maximum Daily	Amount				
			of Pressure						
Check all that apply:			Reactivity	Average Daily	Amount				
EHS Name	ure Mix Solid Liq		Immediate (acute)						
			Delayed (chronic)	Days on S	Site				
Certification (Re							Optional A	ttachme	nts
I certify under penalty of law that I have personally examined and am familiar with the information submitted in pages one through, and that based on my inquiry of those individuals responsible for obtaining the information, I believe that the submitted information is true, accurate, and complete. I have attached a site plan									
ing inquiry or allocation responsible for obtaining the information, a believe that the obtaining information to use, accurate, and complete.						I have attached a			
							coordinate abbrev		-
Name and official 95e of owner/	operator OR owner/operator	's authorized representative	Signature			Date signed	I have attached a dikes and other sa		

- Report only EHS and hazardous chemicals at or above TQ values.
- To SERC, LEPC, and local fire departments, original signature required on page 1 of Tier II form; copied signatures allowed on subsequent pages only
- Container Type/Pressure/Temperature codes
- Quantities: Maximum amounts Total "Maximum Daily Amount" must be reported in lbs (in Florida).
 "Avg Daily Amount" can be reported in Range Code

- Know Trade Secret allowances and forms to use
- Lead-acid batteries If reporting sulfuric acid separately at 500 lbs or more, be sure to additionally report lead (Pb) separately if 10,000 lbs or more.
- Mixtures Quantity may be reported as
 - The weight of the mixture as a whole, or
 - The weight of the ingredients separately from a mixture (Not both in the same report)

- Location description on site on form required
- Site map optional if referenced on form
- Owner/operator can be a corporate owner with a different name of the facility being reported.
- For Facility identification, Fire Departments and/or other emergency responders will need to know <u>current</u> name of facility and emergency contact information of local individuals fully familiar with the facility's chemical inventory and storage locations.

- If facility name or emergency contacts change during the year, relevant to emergency planning, notify SERC, LEPC & Fire Dept. within 30 days of change.
- Ensure year of report is completed at top of form
- E-mail addresses not required by law, but highly useful for communicating important information from LEPCs and SERCs to facility emergency planners.
- Certification by owner or person duly authorized by owner or corporate officer ---recommend in writing, (duly authorized)

- Certification don't forget to identify Page # of total pages (e.g. "Page 1 of 5") on top of form
- Physical and Health Hazards don't forget to indicate which hazards apply to each chemical being reported.
 MSDSs are good sources for obtaining this information.
- Leap Years i.e. 2008 Days-on-site must be 366 days if chemical on site all year.
- Days-on-site means days from date chemical entered facility at TQ levels to end of year, or when the chemical(s) was removed from the site from the beginning of the year or combination of both

Tier II Forms – Ways to Submit

- SERC <u>www.FloridaHMIS.org</u> or hardcopy via postal mail (with payment)
- Regardless of submittal method selected, copies must be sent to LEPC & Local Fire department.
 - LEPC copy via postal mail, hand delivery or email.
 - Local Fire Department hardcopy via postal mail or hand delivery.

HILLSBOROUGH COUNTY FIRE DEPARTMENT ADDRESSES (for mailing Tier II Reports)

Hillsborough County Fire Rescue 2709 E. Hanna Avenue Tampa, FL 33610

Plant City Fire Department 604 E. Alexander Street Plant City, FL 33566 Tampa Fire Rescue 808 E. Zack Street Tampa, FL 33602

Temple Terrace Fire Dept. 124 Bullard Parkway Temple Terrace, FL 33617 Sun City Center Emergency Squad #1 101 Ray Watson Drive Sun City Center, FL 33573

PASCO COUNTY FIRE DEPARTMENT ADDRESSES (for mailing Tier II Reports)

Pasco County Fire Rescue 4111 Land O'Lakes Blvd., #208 Land O'Lakes, FL 34639

New Port Richey Fire Dept. 5919 Main Street New Port Richey, FL 34652 Port Richey Fire Department 7824 Grand Boulevard Port Richey, FL 34668

Zephyrhills Fire Department 6907 Dairy Road Zephyrhills, FL 33540

MANATEE COUNTY FIRE DEPARTMENT ADDRESSES (for mailing Tier II Reports)

Bradenton Fire Department
1010 9th Avenue East
Bradenton, FL 34206

Cedar Hammock Fire Dept. 5200 26th Street West Bradenton, FL 34207

Duette Volunteer Fire Dept. 30520 State Road 62 Duette, FL 33834

East Manatee Fire District 8800 State Road 70 East Bradenton, FL 34202 Longboat Key Fire Dept. 5490 Gulf of Mexico Drive Longboat Key, FL 34228

Myakka City Fire Dept. Post Office Box 131 Myakka City, FL 34251

North River Fire District 1225 14th Avenue West Palmetto, FL 34221

Parrish Fire District Post Office Box 185 Palmetto, FL 34221 SBIA Fire Department 6000 Airport Circle Sarasota, FL 34243-2105

Southern Manatee Fire Control Dist. 1640 60th Avenue Drive East Bradenton, FL 34203-5020

Trailer Estates Fire Department Post Office Box 5182 Bradenton, FL 34281

West Manatee Fire & Rescue 6001 Marina Drive Holmes Beach, FL 34217-1563

PINELLAS COUNTY FIRE DEPARTMENT ADDRESSES (for mailing Tier II Reports)

Pinellas County Public Safety Services - EMS/Fire Admin. 12490 Ulmerton Road Largo, FL 33774

Clearwater Fire Department 610 Franklin Street Clearwater, FL 33756-5414

Dunedin Fire Department 1042 Virginia Avenue Dunedin, FL 34698

East Lake Fire & Rescue, Inc. 3375 Tarpon Lake Boulevard Palm Harbor, FL 34685-1222

Gulfport Fire Department 2401 53rd Street South Gulfport, FL 33707-5161

Largo Fire Department 201 Highland Avenue Largo, FL 33770

Lealman Fire District 4360 55th Avenue North St. Petersburg, FL 33714-1632 Madeira Beach Fire Department 300 Municipal Drive Madeira Beach, FL 33708-1916

Oldsmar Fire Rescue 225 Pine Avenue North Oldsmar, FL 34677-4630

Palm Harbor Fire Rescue 250 VVest Lake Road Palm Harbor, FL 34684-3909

Pinellas Park Fire Department 11350 43rd Street North Clearwater, FL 33762-4900

Pinellas Suncoast Fire & Rescue 304 First Street Indian Rocks Bch, FL 33785-2508

Safety Harbor Fire Department 700 Main Street Safety Harbor, FL 34695-3553

Seminole Fire Department 9199 113th Street Seminole, FL 33772-2805 South Pasadena Fire Department 911 Oleander Way South South Pasadena, FL 33707-2150

St. Pete Beach Fire Department 7301 Gulf Boulevard St. Pete Beach, FL 33706-1947

St. Petersburg Fire Department 400 Dr. Martin Luther King Jr. St. S. St. Petersburg, FL 33701-4419

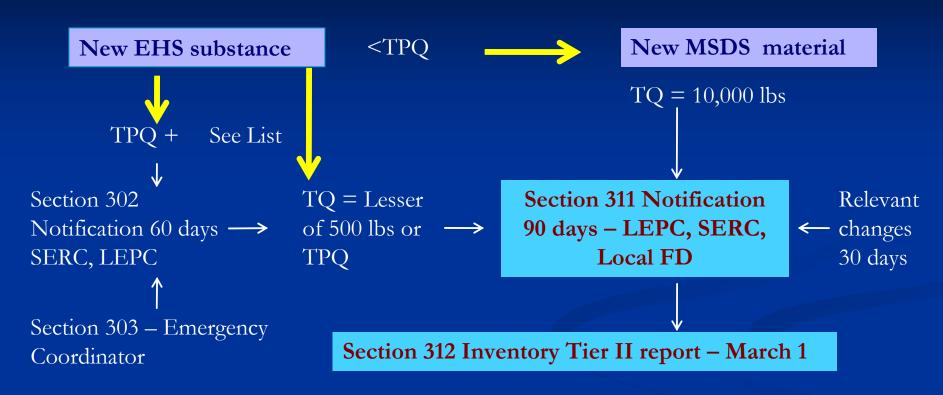
Tarpon Springs Fire Department 444 Huey Avenue South Tarpon Springs, FL 34689-4722

Treasure Island Fire Department 180 108th Avenue Treasure Island, FL 33706-4702

Summary of Sections 311/312

- Chemical List: Extremely Hazardous Substances (EHS) and/or Hazardous Substances for which a Material Safety Data Sheet (MSDS) is required under OSHA.
- **Trigger Level:** Presence of HS in excess of 10,000 lbs. or an EHS in excess of 500 lbs., or its respective TPQ, whichever is less.
- Notification to: SERC, LEPC & Local Fire Department.
- When: Annually by March 1st.
- Annual Fee(s): \$10/Employee (\$25 Minimum/\$2,000 Maximum) for typical Section 311/312 facilities. Reduced fee structure for facilities characterized in Chapter 368, 527 and/or 376.303.

OVERVIEW – ADVANCE & ON-TIME NOTIFICATIONS & REPORTS UNDER EPCRA



Releases

Section 304 – RQ and Non-RQ EHS Release Notification – immediate, if leaving property – Call SWP

CERCLA – RQ Release notice – immediate, if to environment =/>RQ <24 hrs – Call NRC Section 313 – Toxic Chemical release inventory (TRI) report July 1

__

Reporting Fee Structure & Schedule

<u>SECTION</u>	FEE AMOUNT	DUE DATE
302	\$50 PER FACILITY (public and private)	ONE-TIME FILING
302 (agricultural facilities subject to the "routine agricultural use" exemption)	\$10 PER EMPLOYEE \$25 MINIMUM \$1,000 MAXIMUM	MARCH 1 EACH YEAR
302 OR 312 (private only)	\$10 PER EMPLOYEE \$25 MINIMUM \$2,000 MAXIMUM	MARCH 1 EACH YEAR
(certain regulated industries covered by Chapters 368, 527, or s. 376.303, F.S.) Chapter 368 (Gas Transmission & Distribution facilities) Chapter 527 (Liquified Petroleum Gas) Chapter 376.303 (Above- and Underground Storage Tanks)	\$2.50 PER EMPLOYEE \$25 MINIMUM \$500 MAXIMUM Companies are eligible for the reduced fee only if they do not have present EHSs that meet or exceed the TPQ.	MARCH 1 EACH YEAR
313	\$150 PER FORM R REPORT \$75 PER CHEMICAL LISTED ON FORM A REPORT	JULY 1 EACH YEAR

Section 313 – Toxic Chemical Release Inventory (TRI) Form

- Mainly applies to manufacturing facilities, where routine toxic chemical emissions occur
- Specified SIC Codes only
- Toxic Chemicals meeting/exceeding threshold quantities for specified chemicals manufactured, processed or otherwise used (see "List of Lists" for Section 313-specified chemicals)
- Information is submitted to SERC and EPA

Summary of Section 313

Chemical List: Toxic Chemical List

Trigger Level: If a facility uses any Toxic Chemical in excess of 10,000 lbs., then the facility must report the annual amount released to the environment.

Who Must File: Facility with SIC Code 10 (except 1011, 1081, 1094); all between 2000-3900; SICs 4911, 4931, 4939, 4953, 5169, 5171, and 7389; and Facility with 10 ore more employees.

Notification to: Environmental Protection Agency and SERC

When: Annually by July 1st.



Hazardous Materials Inventory System (HMIS)

Online Tier II Filing Instructions
2011 Calendar Year

www.FloridaHMIS.org

Recent FloridaHMIS Refinements:

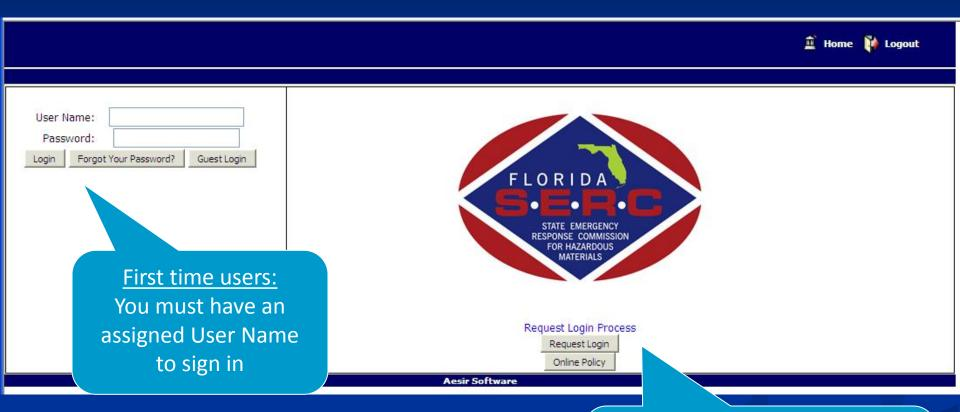
- Addition of more "wizards" and instructions to assist users;
- Alleviation of several conflicts with "pop-up blockers"; and
- Better integration/link to optional electronic payment through Bank of America website.

Main Login Screen

	🚊 Home 🥻 Logout
User Name:	
Password: Login Forgot Your Password? Guest Login	FLORIDA STATE EMERGENCY RESPONSE COMMISSION FOR HAZARDOUS MATERIALS
	Request Login Process Request Login Online Policy
	Aesir Software

www.FloridaHMIS.org

Main Login Screen



www.FloridaHMIS

If you don't have a User Name, call the Technical Hazards
Section at (800) 635-7179 (in Florida only) or (850) 413-9970

System Navigation

System Navigation menu (side bar)



□ Login Profile

List My Login Profile
□ Facility

Manage Facility Data
□ Chemical History

Manage Tier II Reports

Click on the menu items or the plus (+) and minus (-) signs to expand and contract menu items



Aesir Software

Main Navigation Page

System Navigation





🖃 Login Profile

List My Login Profile

□ Facility

Manage Facility Data

□ Chemical History

Manage Tier II Reports

Facility Module

The Facility Module allows the user to manage facilities by county, local emergency planning committee (LEPC), position, or by searching. Facilities can be added, removed, unassociated from certain positions and organizations. Users can also manage facility contacts, locations by coordinates, and chemicals.

Functions:

- Facility County
 - Select a county from the list to view, add, or manage all facilities in the selected county.
- Facility LEPC
 - Select an LEPC organization from a list to view, add, or manage all facilities associated with the selection. (LEPCs are established in the Chemical Setup Module.)
- Facility Search
 - Search the database for facilities to manage.
- Facility Position
 - View and manage facilities associated with the user's position.
- Maintain Facility Organization
 - Search for organizations, and associate pre-established facilities with the selected organization.
- Facility Search for LEPC
 - Members of an LEPC can search for and manage facilities tied to that LEPC.

Please read instructions below.

Manage Facility Data Wizard User Manual

System Navigation

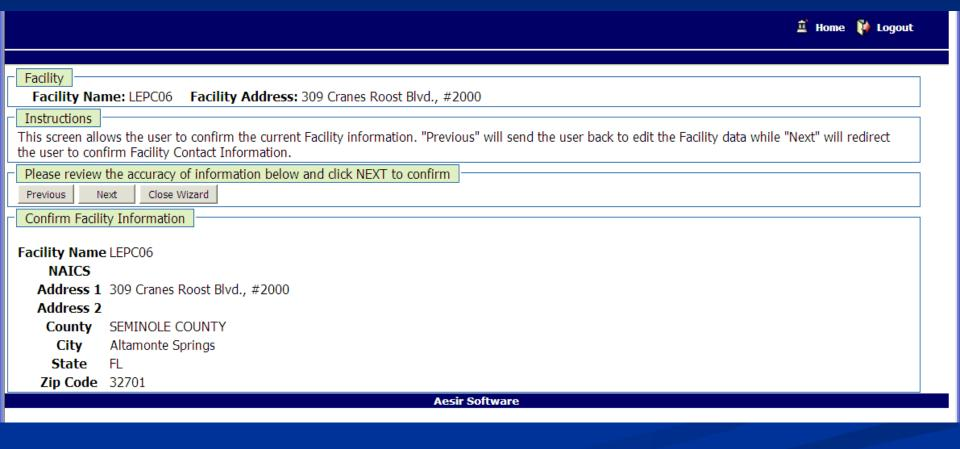


Manage Facility

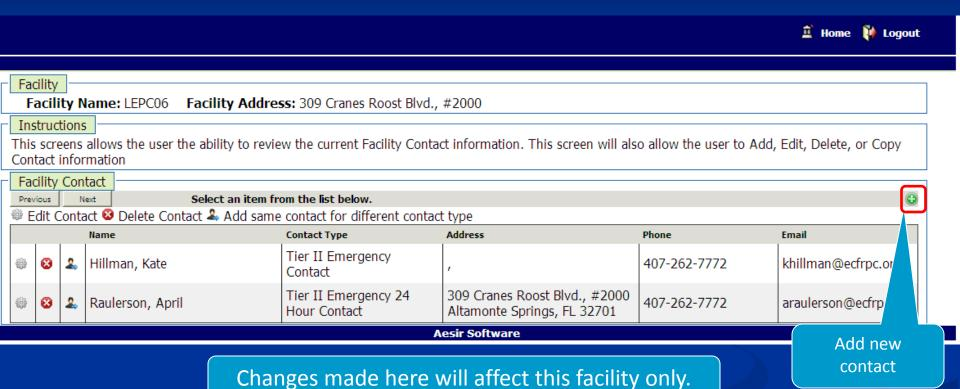
	≞ Home 🥻 Logout
Instructions	
This screen allow	ws the user to maintain and update current facility information. The user will receive an error message if he/she attempts to change the ing that creates a duplicate entry. The Facility Name has a unique index within the database.
Edit Facility	
Facility Name	LEPC06
*NAICS	11111
Address 1	309 Cranes Roost Blvd., #2000
Address 2	
*County	SEMINOLE COUNTY V
City	Altamonte Springs
State	FL
Zip Code	32701
	← Back Submit
	Aesir Software

On this screen users can verify facility information

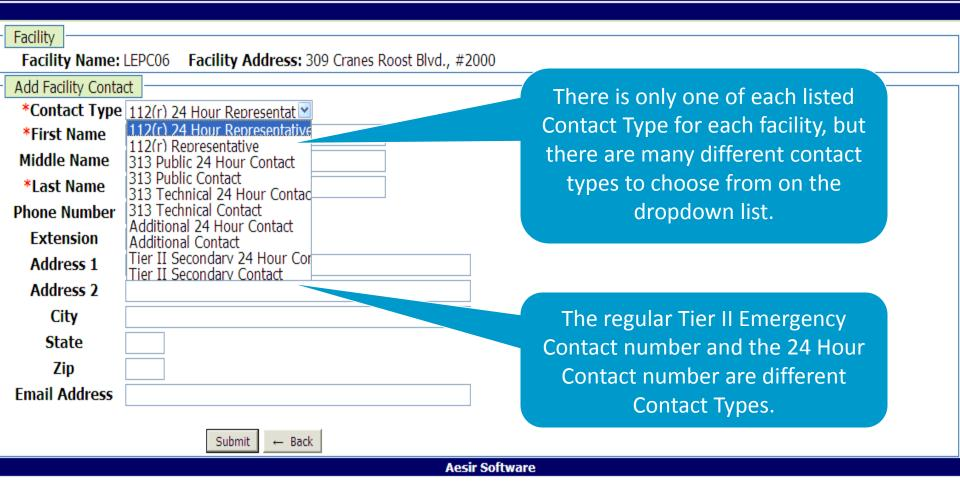
Manage Facility



Manage Facility Contact Information



Manage Facility Contact Information



Manage Facility Contact Information



Facility

Facility Name: LEPC06 Facility Address: 309 Cranes Roost Blvd., #2000

Instructions

This screen allows the user to review and confirm the current Facility Contact information. "Previous" will allow the user to go back and edit Facility Contact information while the "Next" button will redirect the user to edit and maintain Facility Storage locations.

Please review the accuracy of information below and click NEXT to confirm

Previous Next Close Wizard

Confirm Facility Contact Information	
--------------------------------------	--

Name	Contact Type	Address	Phone	Email	
Hillman, Kate	Tier II Emergency Contact	ı	407-262-7772	khillman@ecfrpc.org	
Raulerson, April	Tier II Emergency 24 Hour Contact	309 Cranes Roost Blvd., #2000 Altamonte Springs FL 32701	407-262-7772	araulerson@ecfrpc.org	

Aes

Provide Tier II Contact Types

(for each facility)

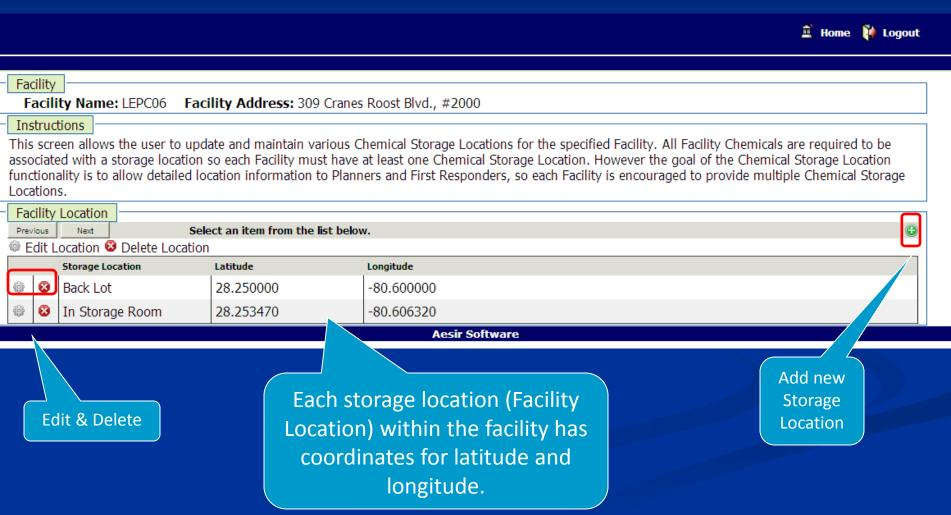
Tier II Required Contact Types:

- Tier II Emergency Contact
- Tier II 24 Hour Emergency Contact

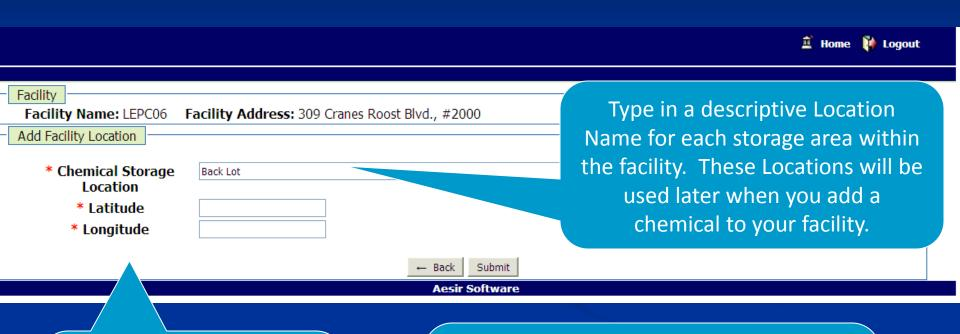
Tier II Recommended Contact Types:

- Tier II Secondary Contact
- Tier II Secondary 24 Hour Contact

Manage Facility Location List

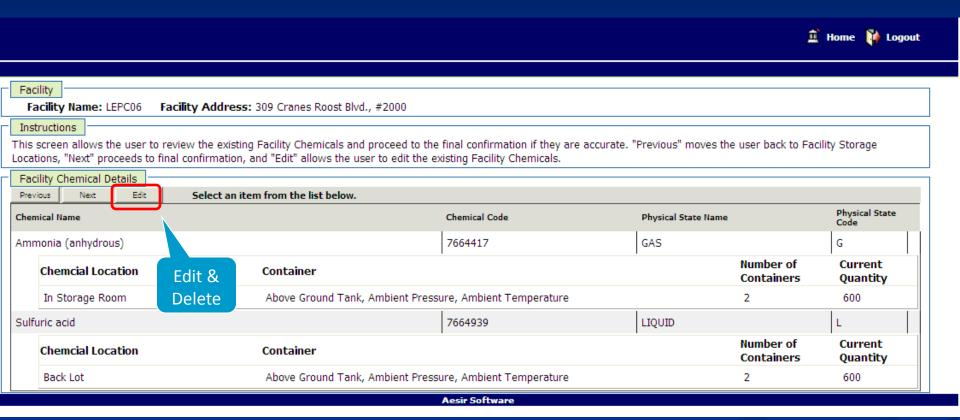


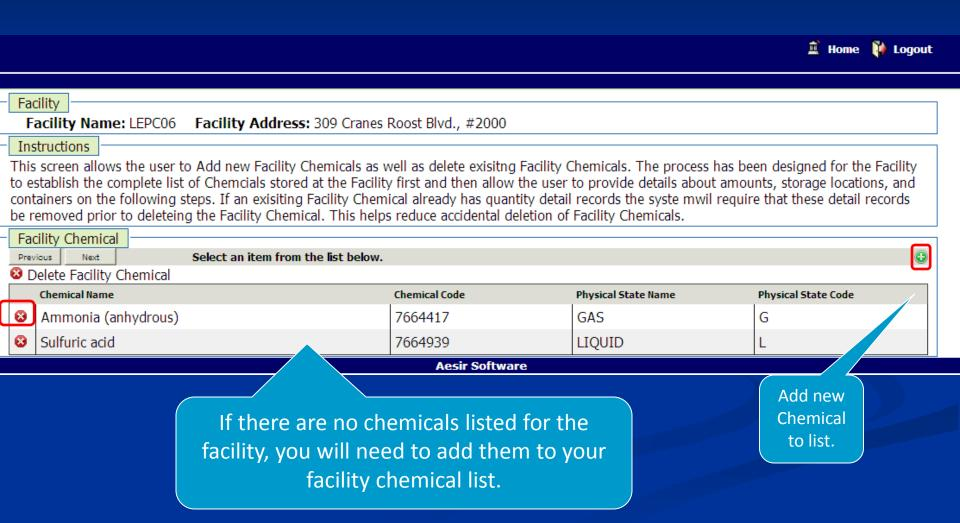
Manage Facility Location List

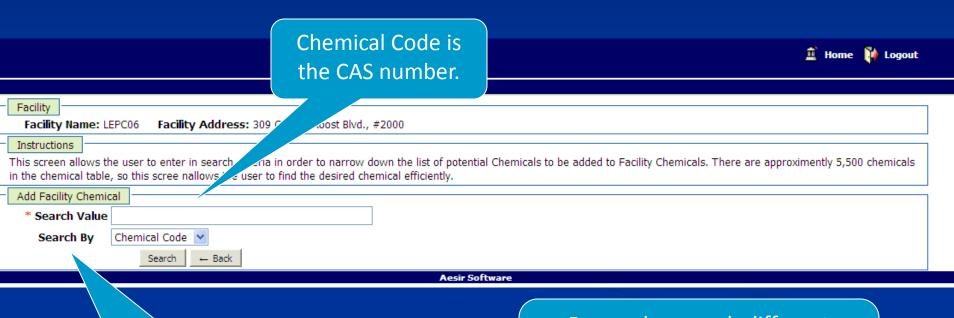


Each storage Location requires Latitude and Longitude coordinates in decimal degrees (not degrees minutes seconds).

If you do not have the Latitude and Longitude for the storage location, copy the ones from the default location ('Entire Facility') as a place holder. Update it when you have better location data.

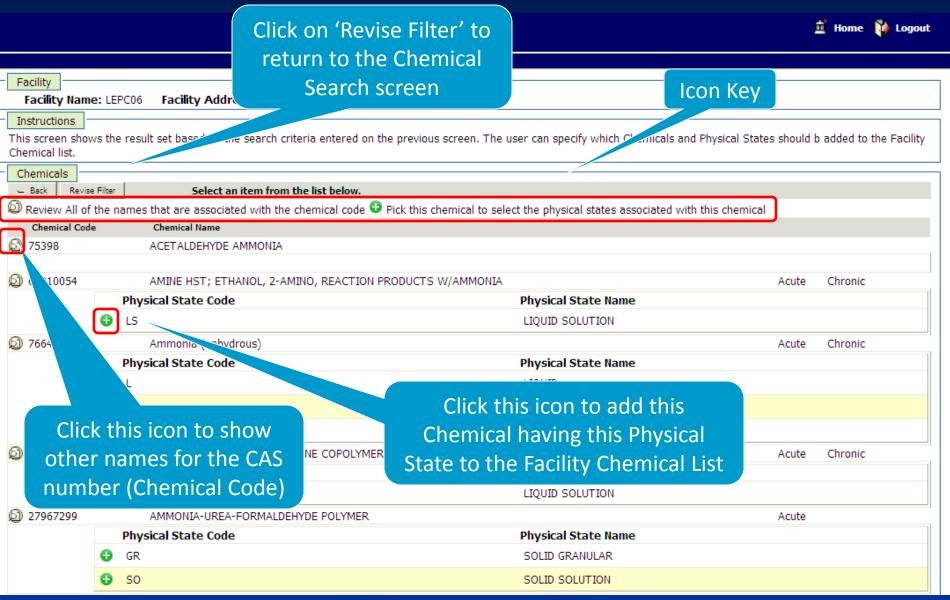




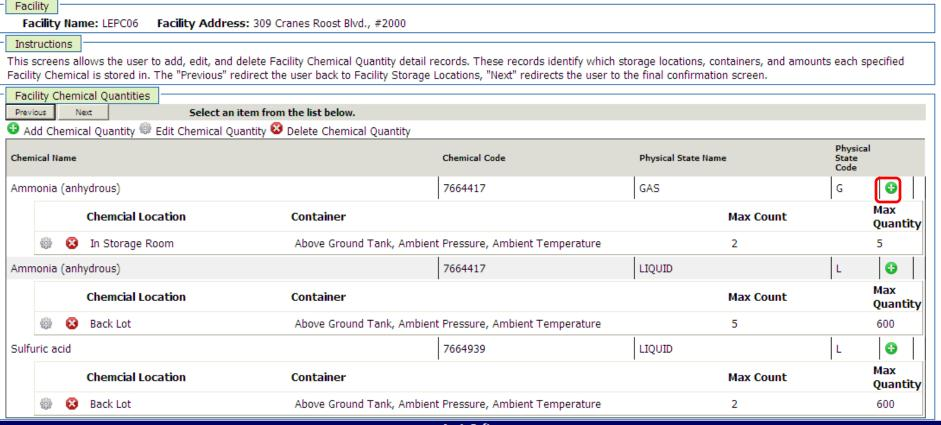


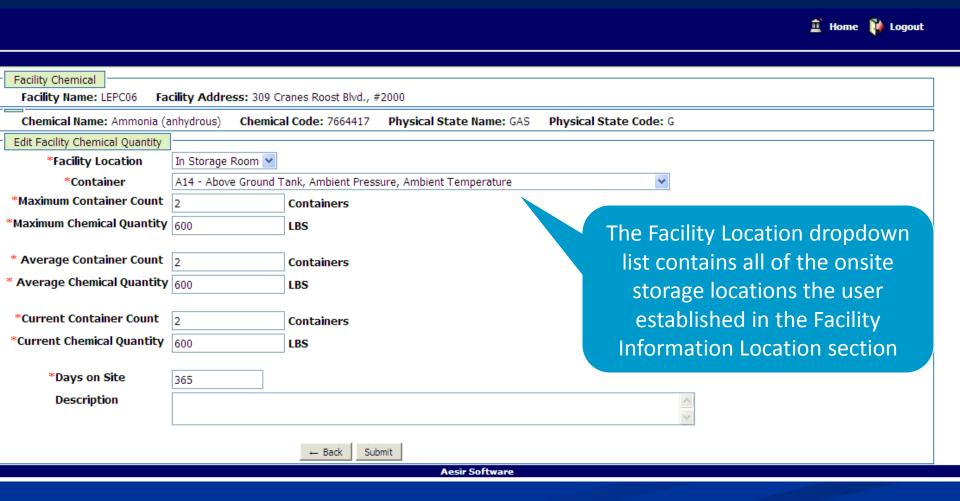
Use the Search to find the chemical to be added.

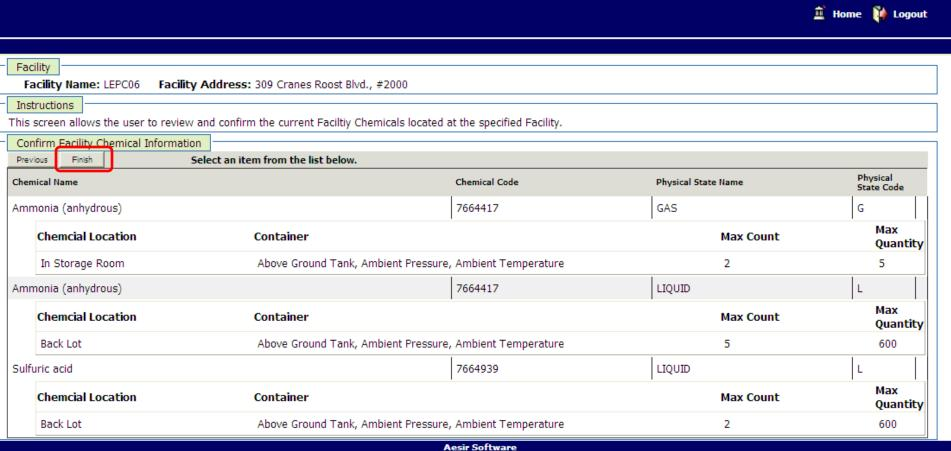
Remember: each different Physical State of a chemical is considered a different chemical.



















Facility Module

The Facility Module allows the user to manage facilities by county, local emergency planning committee (LEPC), position, or by searching. Facilities can be added, removed, unassociated from certain positions and organizations. Users can also manage facility contacts, locations by coordinates, and chemicals.

Functions:

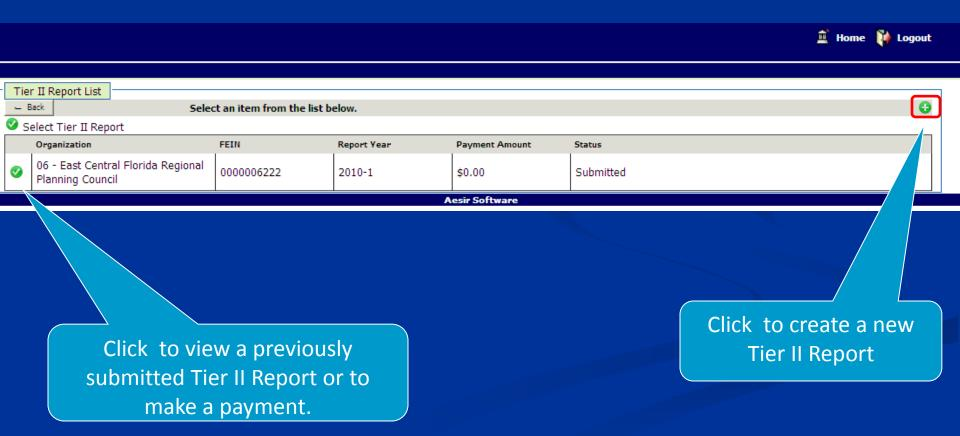
- Facility County
 - Select a county from the list to view, add, or manage all facilities in the selected county.
- Facility LEPC
 - Select an LEPC organization from a list to view, add, or manage all facilities associated with the selection. (LEPCs are established in the Chemical Setup Module.)
- Facility Search
 - Search the database for facilities to manage.
- Facility Position
 - · View and manage facilities associated with the user's position.
- Maintain Facility Organization
 - · Search for organizations, and associate pre-established facilities with the selected organization.
- Facility Search for LEPC

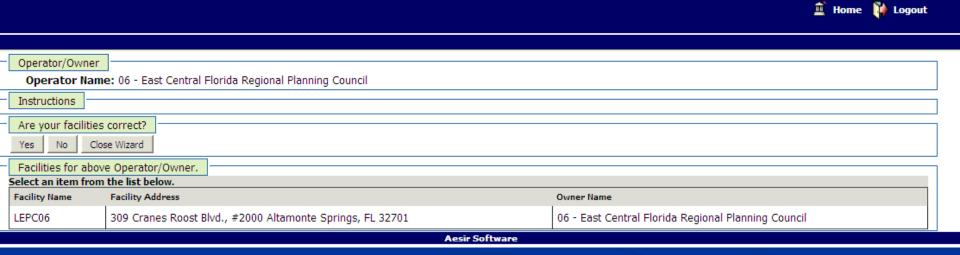
or and manage facilities tied to that LEPC.

Click 'Manage Tier II Reports' to submit Tier II information

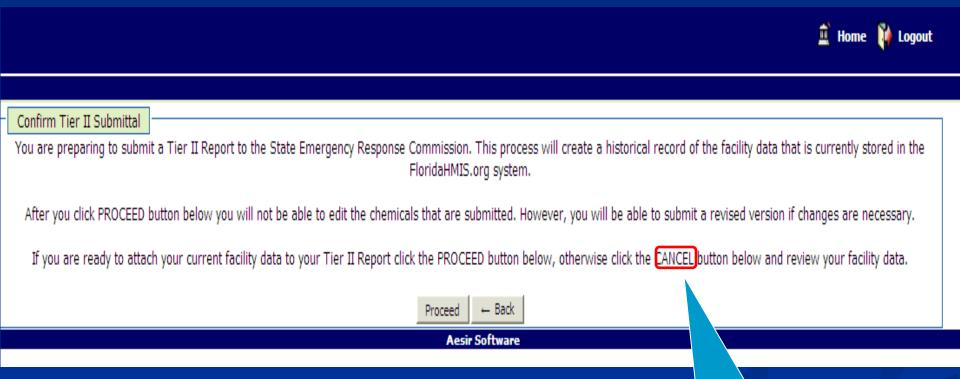
Manage Facility Data Wizard User Manual

Aesir Software

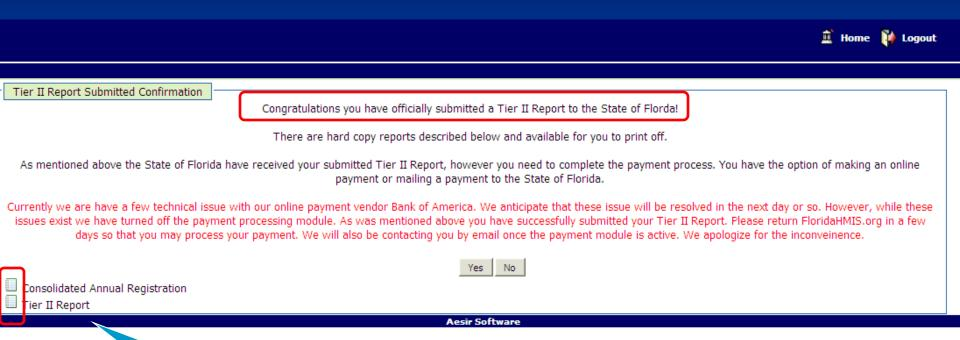




Select a facility to create and submit a Tier II Report .



Should say "Back"



Use these icons to View, Save, or Print a copy of the Consolidated Annual Registration Form and Tier II Report.

Consolidated Annual Registration Form

Company Name	06 - East Central Florida Regional Planning Council						
Mailing Address	309 Cranes Roost Blvd. #2000						
City	Altamonte Springs	State	FL	Zip	32701		
FEIN	0000006222						
Contact Person	April						
Check Number			Total Submittied				
Registration Fee (Applie	es to non-governmental	facilities	only) Choose only	one option)			
A. Industries regulated by the Department of Enviromental Protection for storage tanks (s.376.303, F.S.) or by the Department of Agriculture and Consumer Services (Chap. 527, F.S.) or by the Public Service Commission for gas transmission and distribution lines (Chap. 368, F.S.) are subject to the following fee (facilities with Extremely Hazardous Substances at or above Threshold Planning Quantitiy are not eligible for this option): Number of Employees (Statewide)3 X \$2.50 = (As of December of the reporting year) (Minimum \$25.00, Max \$500.00)							
		OR					
B. Agricultural facilities (see Rule Chapter 9G-14.002(2), FAC, for definition): Number of Employees (Statewide)3 (Month) (Minimum \$25.00, Maximim \$1,000) As of(Month) (Minimum \$25.00, Maximim \$1,000)							
OR							
C. All Others: Number of Employees (Statewide)3 x \$10.00 =(As of December of the Reporting Year) Minimum \$25.00, Maximum \$2,000.00)							

Make checks or money orders payable to: Cashier, Department of Community Affairs (please do not send cash). Submit payments with this form to the address below:

State Emergency Response Commission 2555 Shumard Oak Boulevard Tallahassee, FL 32399-2100

Telephone (850) 413-9970 or (800) 635-7179 (Florida only)

SERC Consolidated Annual Registration Form

TierII Report

Name: 06 - East Central Florida Regional Planning

FEIN:

0000006222

Report Year:

Address: 309 Cranes Roost Blvd. #2000 Altamonte Springs, FL

Contact:

, April Raulerson

Phone:

407-262-7772

32701

Facility Name: LEPC08

Facility Address 309 Cranes Roost Blvd., #2000 Altamonte Springs, FL 32701

NAICS:

11111

Chemical State: GAS

Location: In Storage Room

Container:

Chemical Code: 7664417 Chemical Name: Ammonia (anhydrous)

Latitude: 28.253470

Latitude: 28.250000

Longitude: -80.61

Max Quantity:

Tank

Pressure: Above Ground Ambient Pressure Temperature: Ambient Temperature

Chemical Code: 7664417 Chemical Name: Ammonia (anhydrous)

Chemical State: LIQUID

Location: Back Lot Container:

Temperature:

Longitude: -80.60

Max Count:

Above Ground Ambient Pressure

Ambient Temperature

Max Count:

Max Quantity:

Tank

Chemical Code: 7664939 Chemical Name: Sulfuric acid

Chemical State: LIQUID Latitude: 28.250000

Location: Back Lot Container:

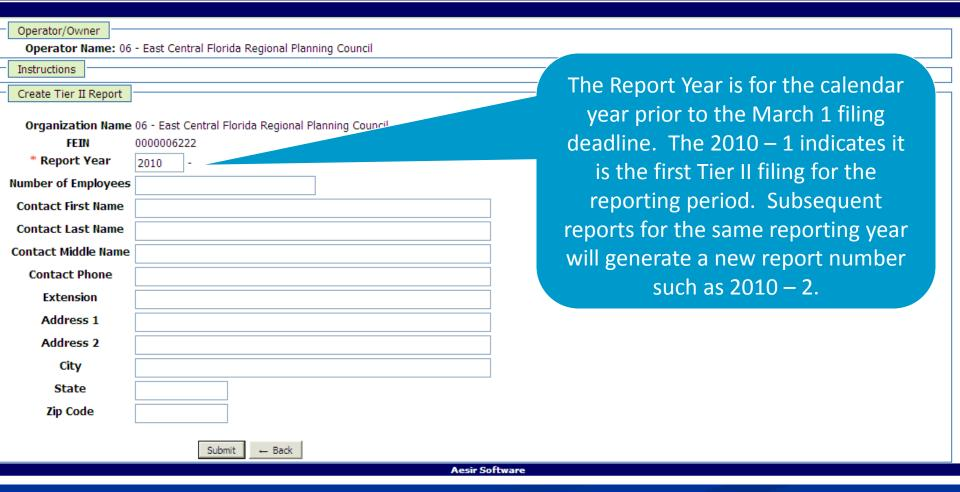
Pressure:

Above Ground Ambient Pressure

Temperature: Ambient Temperature Longitude: -80.60 Max Count:

Max Quantity:

Tank





Important Telephone Numbers / Addresses

State Emergency Response Commission

2555 Shumard Oak Boulevard Tallahassee, Florida 32399-2100 (800) 635-7179 (Florida only) (850) 413-9970

- National Response Center (800) 424-8802
- Florida State Watch Office

(850) 413-9911 (800) 320-0519

Questions?

John Meyer
LEPC Staff Coordinator
johnm@tbrpc.org

Local Emergency Planning Committee, District 8

4000 Gateway Centre Blvd., Suite 100

Pinellas Park, FL 33782

O: (727) 570-5151 ext. 29

F: (727) 570-5118